# Shark depredation and behavioural interactions with fishing gear in a recreational fishery in Western Australia

J. D. Mitchell<sup>1,2,\*</sup>, D. L. McLean<sup>3</sup>, S. P. Collin<sup>2,4,5</sup>, T. J. Langlois<sup>1,2</sup>

<sup>1</sup>School of Biological Sciences, The University of Western Australia, 35 Stirling Highway, Crawley, Western Australia 6009, Australia

<sup>2</sup>The UWA Oceans Institute, Indian Ocean Marine Research Centre, Cnr. of Fairway and Service Road 4, Crawley, Western Australia 6009, Australia

<sup>3</sup>Australian Institute of Marine Science, Indian Ocean Marine Research Centre, Cnr. of Fairway and Service Road 4, Crawley, Western Australia 6009, Australia

<sup>4</sup>Oceans Graduate School, The University of Western Australia, 35 Stirling Highway, Crawley, Western Australia 6009, Australia <sup>5</sup>School of Life Sciences and Agribio, La Trobe University, Melbourne Campus, Victoria 3086, Australia

ABSTRACT: Shark depredation, whereby a shark consumes an animal caught by fishing gear, can cause higher mortality for target species, injury to sharks and the loss of catch and fishing gear. A critical first step towards potential mitigation is understanding this behaviour and the shark species involved, because the identity of depredating shark species is unknown in many fisheries, and behavioural dynamics of shark interactions with fishing gear are not well understood. We used line-mounted video cameras in a recreational fishery in the Ningaloo region of Western Australia to: (1) identify shark species responsible for depredation, (2) investigate behavioural interactions with fishing gear, (3) identify the prevalence of retained fishing gear in sharks and (4) guantify the influence of environmental variables and fishing methods on shark abundance during demersal fishing at 92 locations. The shark depredation rate was 9.1%, and sicklefin lemon Negaprion acutidens, blacktip/Australian blacktip Carcharhinus limbatus/tilstoni, grey reef C. amblyrhynchos and spottail C. sorrah sharks were observed depredating lethrinid and epinephelid fishes. Five additional shark species from 4 families were recorded but were not responsible for depredation. Sharks frequently investigated baited hooks and other fishing gear components and were observed following the fishing gear as it was retrieved. The relative abundance of sharks at each fishing location was influenced by longitude, sea surface temperature and total number of fish hooked. By identifying the shark species responsible for depredation, and investigating their behavioural interactions with fishing gear, this study provides important insights that have broader significance to other fisheries, particularly for understanding impacts on sharks and for developing effective deterrents to mitigate shark depredation.

KEY WORDS: Depredation  $\cdot$  Shark behaviour  $\cdot$  Underwater video  $\cdot$  Fisheries management  $\cdot$  Deterrents

- Resale or republication not permitted without written consent of the publisher

## 1. INTRODUCTION

Depredation, whereby a predator consumes a fish caught by fishing gear before it can be retrieved, occurs in commercial and recreational line fisheries around the world (Gilman et al. 2007, IOTC 2007, Mitchell et al. 2018a). This causes the loss of catch and fishing gear, higher mortality for target species and injury to the predators responsible (Gilman et al. 2007, Mitchell et al. 2018b). A range of taxa can be responsible for depredation, including sharks (Gilman et al. 2008), cetaceans (IOTC 2007), squid (Remeslo et al. 2015), teleost fishes (Shideler et al. 2015), pinnipeds (Meyer et al. 1992) and seabirds (Dieperink 1995). Depredation by sharks in commercial and recreational fisheries can result in 0.9–26% of the catch being lost (Mitchell et al. 2018b).

Identifying sharks involved in depredation events is important for fisheries management and for designing effective deterrent measures, which can be species-specific (Brill et al. 2009, Hart & Collin 2015). However, depredation by sharks remains relatively understudied (compared to cetacean depredation) (IOTC 2007, Hamer et al. 2012, Mitchell et al. 2018b) due to difficulties observing depredation events not occurring close to fishing vessels. Previous studies identified depredating shark species through observation of surface depredation events (Backus et al. 1956) or through the analysis of stomach contents (Celona et al. 2005, Romanov et al. 2007), but this may not be possible for a large proportion of depredation events.

The link between behaviour and catchability has been well demonstrated (Walsh et al. 2004, Alós et al. 2012, Young et al. 2019), although shark behavioural interactions with fishing gear are not well understood (Jordan et al. 2013). The specific behaviours of sharks

around fishing gear may influence efficacy of measures designed to mitigate depredation, hooking and entanglement (Robbins et al. 2011). Understanding sharks' interactions with fishing gear, such as when and where sharks investigate and strike the bait, is therefore important.

Video cameras have not been used to investigate shark depredation, other than in 2 recent studies in the western Atlantic Ocean and Gulf of Mexico (O'Shea et al. 2015, Streich et al. 2018). Small, lightweight cameras mounted directly on fishing lines create new opportunities to investigate depredation by sharks and shark behaviours around fishing gear. We therefore designed this project to: (1) use linemounted video cameras to identify the depredating shark species, (2) record shark behaviours when interacting with fishing gear, (3) provide an assessment of the proportion of sharks that retained hooks from previous fishing gear interactions and (4) quantify

the influence of fishing methods and environmental variables on the abundance of sharks at fishing locations.

### 2. MATERIALS AND METHODS

# 2.1. Study location, vessel information and fishing methods used

We chose the Ningaloo region of Western Australia (Fig. 1) as a case study location because it is a popular area for recreational fishing (Sumner et al. 2002, Ryan et al. 2017), where shark depredation has been quantified (Mitchell et al. 2018a). It has also been designated by the United Nations as a World Heritage Site, and includes Ningaloo Marine Park, with 34% of its area designated as sanctuary zones where boat-based recreational fishing is prohibited (CALM & MPRA 2005).

Data were collected during 19 single-day fishing trips at 92 fishing locations (Fig. 1) from October 2016 to May 2017, aboard the recreational charter fishing vessels 'Osso Blue' and 'Blue Horizon' (Table 1). Fishers used hook-and-line fishing gear to target demersal fishes (e.g. lethrinids and epinephelids) at depths from 10–110 m.

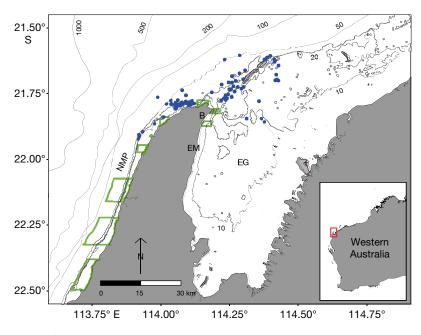


Fig. 1. Charter fishing locations (blue points, n = 92) in the Ningaloo region, Western Australia. Labelled contour lines show depth in metres. Solid green lines indicate the Ningaloo Marine Park (NMP) sanctuary zones, where boatbased fishing is prohibited. B: Bundegi boat ramp, EM: Exmouth marina boat ramp, EG: Exmouth Gulf

|                                  | 'Osso Blue'   | 'Blue Horizon'  |
|----------------------------------|---|---|
| Number of fishing days           | 14  | 5   |
| Number of locations fished       | 59  | 33  |
| Length of fishing day            | 08:00–17:00 h   | 07:00–17:00 h   |
| Departure location               | Bundegi boat ramp   | Exmouth marina boat ramp  |
| Length of vessel                 | 8.4 m   | 16.8 m  |
| Maximum number of lines in water | 7   | 10  |
| Fishing method                   | Demersal  | Demersal  |
| Depth range                      | 15–110 m  | 10–45 m   |
| Gear types used                  | Rods with spinning or<br>overhead reels, handlines                                | Rods with Alvey reels   |
| Mainline material and strength   | Braided line, 36 kg   | Monofilament line, 36 kg  |
| Leader material and strength     | Monofilament line, 36 kg  | Monofilament line, 36 kg  |
| Sinker weight                    | 0.34 kg   | 0.57 kg   |
| Bait type                        | Squid <i>Loligo</i> spp., sardines <i>Sardinops sagax</i> and mixed demersal fish | Octopus <i>Octopus</i> spp., squid <i>Loligo</i> spp., sardines <i>S. sagax</i> , mixed demersal fish |
| Anchoring method                 | Drifting with sea anchor  | Anchored on seabed or drifting without anchor   |
| Number of hooks per line         | 1   | 1   |

Table 1. Vessel parameters and fishing methods used by the 2 charter fishing vessels in this study

#### 2.2. Line-mounted video camera setup

We used high-definition video cameras (Water Wolf underwater camera kit 1.1; Svendsen Sport) to record shark depredation events and interactions with fishing gear, by mounting them on fishing lines approximately 1.5–2 m above the hook (Fig. 2a,b). Between 1 and 5 cameras were deployed on separate fishing lines at a time, for up to 4 h, recording continuously.

#### 2.3. Fishing method and environmental data

We recorded location, number of lines in the water, whether vessels were fishing at anchor vs. drifting, fishing depth, gear and bait type, to assess the influence of fishing methods and environmental variables on the abundance of sharks at each fishing location. All data were collected on an Apple iPad, using the software application 'Collector for ArcGIS' (Environmental Systems Research Institute). We sourced sea surface temperature (SST) data for the dates and locations of fishing from the US National Oceanic and Atmospheric Administration, in the form of Optimum Interpolation (OI) SST (Reynolds et al. 2007), at a spatial resolution of  $0.25^{\circ} \times 0.25^{\circ}$  (NOAA 2016). We accessed lunar phase data for Exmouth, Western Australia, from an online database (https://www.timeand date.com/moon/phases/@2079492?year=2017), and we assigned a lunar phase value to each fishing location based on the fishing date and corresponding quarter of the lunar cycle.

#### 2.4. Video analysis

Video files were analysed using EventMeasure (version 4.42) (SeaGIS). All footage was viewed and analysed by the same observer to ensure standardisation, which was particularly important for behavioural data, due to potential subjectivity. We collected species identity and behavioural data every time a shark entered the field of view, and sharks were identified to the lowest taxonomic level possible. All shark identifications were verified by a second experienced researcher with taxonomic training. Sharks with retained fishing gear in their jaw were also noted. All hooked fish were: (1) identified to the lowest taxonomic level possible, (2) assessed as to whether they got off the hook themselves, or if they were depredated by sharks or (3) were retrieved undamaged to the fishing vessel. The shark depredation rate was calculated as the number of fish that were depredated out of the total number of fish hooked, and the time gap between a fish being hooked and then being depredated was calculated. We classified shark behaviours into 10 broad categories and then quantified the occurrence of each behaviour in a detailed ethogram (see Table 5). Behavioural sequences were also identified. We calculated the maximum number of individuals (MaxN) (Priede et al. 1994, Cappo et al. 2004) of each shark species and of all shark species combined, that were visible together on video, for each camera deployment at each fishing location. This avoided repeat counts of the same individual sharks. The highest

Charter vessel

Video cameras

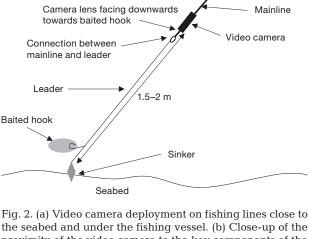
Seabed

at each fishing location. The data were pooled for all species rather than assessing each species individually, due to the low number of observations for most species, which resulted in a high number of zeros. The GAMMs were run with a Poisson error distribution, which has been widely used for modelling catch rate data from fisheries (Gilman et al. 2012, Noack et al. 2017) and abundance data from baited camera studies (Willis et al. 2000, Espinoza et al. 2014).

Eight sites located <500 m from previous fishing locations were removed from the response data (resulting in n = 84 locations for the final GAMM), over concerns that sharks may have followed vessels, artificially inflating the relative abundance value. This minimum distance of 500 m is in line with studies that have used baited cameras to quantify shark abundance (Espinoza et al. 2014, Rizzari et al. 2014). Also, once fishing ended at a location, the vessel moved on to the next location at relatively high speed (>30 km h<sup>-1</sup>), reducing the chance that sharks would be able to follow the vessel.

We tested fishing methods and environmental variables (Table 2) in the GAMM, to quantify their influence on relative abundance of sharks. The distribution of the predictor variables depth, time at fishing location, number of lines in the water and total number of fish hooked were low-skewed, so they were log(x + 1) transformed to achieve an even distribution for more robust model fitting (Zuur et al. 2009). Vessel was included as a random factor in the model, rather than a fixed factor, because the focus of the study was on the larger-scale environmental and spatial factors and fishing methods influencing relative abundance of sharks, rather than variation between vessels. The number of cameras deployed at each fishing location was included as an offset term, because a higher number of cameras deployed simultaneously at a site results in a greater chance of recording a higher abundance of sharks.

We used a full-subsets approach for the GAMM, which identified the best-fitting, most parsimonious model from a range of possible predictor variable combinations, based on Akaike's information criterion (AIC) (Akaike 1974) values (see Fisher et al. 2018 for a detailed description of this method). The predictor variable combinations were tested for correlation, to check that Spearman rank correlation coefficients were <0.35, which was a more conservative threshold than <0.5 suggested by Zuur et al. (2009). Any predictor variable combinations with values >0.35 were therefore excluded from the GAMM. The robustness and goodness-of-fit of the final model chosen by the full-subsets approach was also verified



Sinkers

Fishing rods

the seabed and under the fishing vessel. (b) Close-up of the proximity of the video camera to the key components of the fishing gear, such as the baited hook and sinker. Diagrams not to scale

value of MaxN for each species and for all species pooled, across all cameras deployed at each fishing location, was then taken as the estimate of relative abundance for that fishing location.

# 2.5. Generalised additive mixed model (GAMM) analysis

We used GAMMs (Lin & Zhang 1999) to quantify the influence of fishing methods and environmental variables on the relative abundance (MaxN) of sharks at each fishing location. GAMMs are a modified version of generalised additive models (Hastie & Tibshirani 1986), which apply smoothing techniques to address non-linearity in the predictor variables (Craven & Wahba 1978, Wood 2008), and include both fixed and random effects (Zuur et al. 2009).

The response data used in the GAMMs were the integer MaxN counts for all shark species combined,

а

Video camera suspended

under vessel

**Fishing line** 

Baited hook

b

Table 2. Predictor variables tested in the full-subsets generalised additive mixed model (GAMM) for the relative abundance (MaxN) of sharks at each fishing location, and the hypothesised importance of these variables to the relative abundance of sharks  $\frac{1}{2}$ 

| Predictor variable   | Importance   |
|--|--|
| Smoothed continuous predictor  | variables  |
| Latitude   | Change in latitude will reflect variation in other spatial parameters not included in the model, such as habitat type and oceanographic features, which may influence shark abundance and distribution. Latitude was therefore used as a proxy for these variables because data for habitat type were not available  |
| Longitude  | Longitude represents the spatial change between fishing locations on the Ningaloo<br>Reef and in the Exmouth Gulf, which have markedly different bathymetry and habitat<br>types. Longitude was used instead of a direct habitat variable because no habitat data<br>were available for this area  |
| Depth (m)  | Depth can influence the habitat type and species present at a particular location, and may therefore influence shark abundance and distribution  |
| Time at fishing location (min)   | The longer the time spent at a fishing location, the higher the chance of attracting sharks, due to the increased opportunity for them to detect sensory cues from the fishing activity and move towards the vessel  |
| Number of lines in water   | Greater fishing effort will lead to more activity in the water, and therefore stronger sensory cues to attract sharks  |
| Sea surface temperature (°C)   | Temperature influences the activity patterns and feeding behaviour of sharks (Carey et al. 1990, Stevens et al. 2010); therefore, it may affect whether sharks are motivated to move towards the fishing vessel and depredate hooked fish  |
| Total number of fish hooked  | Sites where a greater number of fish are caught may be indicative of higher abun-<br>dance, so sharks may also be more abundant, due to the availability of prey. Also,<br>more fish being hooked will create more disturbance in the water, as well as fish blood<br>and oil, both of which may attract sharks  |
| Categorical factor predictor va  | riables  |
| Month/year   | Video cameras were deployed on fishing lines from charter vessels on 2 trips, the first<br>in October 2016 and the second in May 2017. Therefore, there may have been<br>seasonal differences in shark abundance and distribution between these times of year  |
| Lunar phase  | Lunar phase may affect the activity patterns and feeding behaviour of sharks due to<br>changes in light levels and tidal dynamics, thus it may have a localised effect on shark<br>movements and distribution (West & Stevens 2001, Hammerschlag et al. 2017). In this<br>sense it would likely impact upon shark presence/absence in a particular area, rather<br>than abundance  |
| Random factor  |  |
| Vessel   | The fishing practices and experience levels of the skipper on each fishing vessel may<br>influence the nature of the fishing activity, and therefore the chance of attracting<br>sharks. Vessel was included as a random factor rather than a fixed factor because the<br>focus of the study was on the larger-scale environmental and spatial factors and<br>fishing methods influencing relative abundance of sharks, rather than variation at the<br>vessel level |
| <b>Offset term</b><br>Number of cameras deployed<br>at each fishing location | A greater number of line-mounted video cameras deployed at once will increase the likelihood of sharks being recorded during fishing activity  |

by checking residual plots, which indicated normally distributed residuals, independent data points and an appropriate level of fit between the model-fitted values and the observed values. Predictor variable importance values (Fisher et al. 2018) were calculated to indicate the relative importance of each predictor variable tested in the full-subsets GAMM. The 'full.subsets.gam' function (version 1.9) (Fisher et al. 2018) was run in the R language for statistical computing (R Development Core Team 2015).

# 3. RESULTS

#### 3.1. Shark and teleost species identification

We recorded 1688 shark observations (Table 3), of which 37% (617) were identified to species level, recording 9 species belonging to 4 families. Sicklefin lemon shark *Negaprion acutidens* was the most frequently observed species, comprising 18% (301) of observations, followed by the blacktip/AusTable 3. Shark species recorded and the number of times they were observed by line-mounted video cameras during fishing activity, the number of fishing locations at which they were recorded (out of 92), the number of times they depredated hooked fish, and the number of times they were observed with retained fishing gear. Species are ordered by number of observations, from highest to lowest

| Species                        | Common name                        | Observ-<br>ations (n) | Fishing<br>locations (n) | Depreda-<br>tions (n) | Observations with gear (n) |
|--------------------------------|------------------------------------|-----------------------|--------------------------|-----------------------|----------------------------|
| Carcharhinus spp.              | Requiem sharks                     | 711                   | 36                       | 3                     | 12                         |
| Carcharhinidae spp.            | Requiem sharks                     | 359                   | 39                       | 1                     | 1                          |
| Negaprion acutidens            | Sicklefin lemon shark              | 301                   | 25                       | 5                     | 7                          |
| Carcharhinus limbatus/tilstoni | Blacktip/Australian blacktip shark | 138                   | 21                       | 4                     | 1                          |
| Carcharhinus amblyrhynchos     | Grey reef shark                    | 85                    | 13                       | 1                     | 1                          |
| Carcharhinus plumbeus          | Sandbar shark                      | 34                    | 9                        | 0                     | 12                         |
| Carcharhinus sorrah            | Spottail shark                     | 28                    | 10                       | 1                     | 0                          |
| Carcharhinus amboinensis       | Pigeye shark                       | 16                    | 4                        | 0                     | 3                          |
| Hemitriakis falcata            | Sicklefin houndshark               | 5                     | 2                        | 0                     | 0                          |
| Nebrius ferrugineus            | Tawny nurse shark                  | 5                     | 2                        | 0                     | 0                          |
| Rhynchobatus laevis            | Smoothnose wedgefish               | 5                     | 1                        | 0                     | 0                          |
| Triakidae sp.                  | Houndshark                         | 1                     | 1                        | 0                     | 0                          |
| Total                          |                                    | 1688                  | -                        | 15                    | 37                         |

tralian blacktip *Carcharhinus limbatus/tilstoni* (which is a species complex that was indistinguishable from the video footage), with 8% (138). *N. acutidens* and *C. limbatus/tilstoni* were recorded at 25 and 21 of the 92 locations, respectively (Table 3).

Additionally, 165 teleost fishes were hooked, with 90% (149) of these identified to the species level (Table 4). Eighteen species from 8 families were identified, with halfmoon grouper *Epinephelus rivulatus* being the most frequently hooked species (34% of all fish hooked).

Table 4. Teleost fishes that were hooked and retrieved to the boat undamaged, or depredated by sharks, during fishing activity. Species are ordered by number of observations, from highest to lowest

| Species                    | Common name                   | Hooked<br>(n) | Retrieved<br>(n) | Depredated<br>(n) | % depredation |
|----------------------------|-------------------------------|---------------|------------------|-------------------|---------------|
| Epinephelus rivulatus      | Halfmoon grouper              | 56            | 54               | 2                 | 3.57          |
| Lethrinus miniatus         | Trumpet emperor               | 27            | 27               | 0                 | 0             |
| Lethrinus nebulosus        | Spangled emperor              | 19            | 16               | 3                 | 15.79         |
| <i>Lethrinus</i> spp.      | Emperors                      | 13            | 10               | 3                 | 23.08         |
| Lethrinus rubrioperculatus | Spotcheek emperor             | 10            | 10               | 0                 | 0             |
| Lethrinus punctulatus      | Pinkear emperor               | 8             | 7                | 1                 | 12.5          |
| Lethrinus laticaudis       | Grass emperor                 | 5             | 5                | 0                 | 0             |
| Pentapodus porosus         | Northwest Australian whiptail | 4             | 4                | 0                 | 0             |
| Plectropomus maculatus     | Spotted coralgrouper          | 3             | 3                | 0                 | 0             |
| Epinephelus coioides       | Orange-spotted grouper        | 3             | 2                | 1                 | 33.33         |
| Epinephelus multinotatus   | White-blotched grouper        | 3             | 2                | 1                 | 33.33         |
| Lutjanus carponotatus      | Spanish flag snapper          | 2             | 2                | 0                 | 0             |
| Lutjanus sebae             | Emperor red snapper           | 2             | 2                | 0                 | 0             |
| Cephalopholis sonnerati    | Tomato hind                   | 2             | 2                | 0                 | 0             |
| Choerodon cyanodus         | Blue tuskfish                 | 1             | 1                | 0                 | 0             |
| Lethrinus genivittatus     | Longspine emperor             | 1             | 1                | 0                 | 0             |
| Gnathanodon speciosus      | Golden trevally               | 1             | 1                | 0                 | 0             |
| Gymnothorax undulatus      | Undulated moray               | 1             | 1                | 0                 | 0             |
| Rachycentron canadum       | Cobia                         | 1             | 0                | 1                 | 100           |
| Lethrinidae sp.            | Emperor                       | 1             | 0                | 1                 | 100           |
| Carangidae sp.             | Jack                          | 1             | 0                | 1                 | 100           |
| Unidentified sp.           | -                             | 1             | 0                | 1                 | 100           |
| Total                      |                               | 165           | 150              | 15                | 9.09          |

#### 3.2. Shark depredation

Fifteen fish (9%) belonging to 7 species were depredated (Table 4). Four different shark species depredated hooked fish (Table 3), with N. acutidens (Fig. 3) responsible for 33% (5) of the depredation events, followed by C. limbatus/tilstoni with 27% (4), grey reef shark C. amblyrhynchos (7%; 1 event) and spottail shark C. sorrah (7%; 1 event). The time gap between a fish getting hooked and then being depredated by a shark ranged from 4-17 s (mean = 11 s). The timeframe between the start of fishing and the first depredation event ranged from 5-40 min. We recorded 4 instances where large teleosts, including blackspotted rockcod E. malabaricus, orange-spotted grouper E. coioides and shark mackerel Grammatorcynus bicarinatus, attempted to depredate hooked fish, but were unsuccessful (Fig. 4).

#### 3.3. Behavioural interactions with fishing gear

We observed 64 behaviour types across the 10 categories (Table 5), and depredation events made up only a small fraction (3%) of the shark interactions with fishing gear. Sharks frequently investigated, nudged or followed the bait (212 occurrences; 40% of all interactions with fishing gear), with *N. acutidens* having the highest number of bait investigations. On 20 occasions (4% of all interactions), sharks were recorded following fishing gear up towards the surface as it was retrieved. When a fish was hooked and a shark was present, different behavioural sequences were recorded (Fig. 5), including 26 instances (5% of all shark-fishing gear interactions) where sharks closely followed hooked fish. Sharks were also observed chasing and consuming free-swimming fish after they had been released, including an instance




Fig. 3. Sequence of a shark depredation event. (a) A sicklefin lemon shark *Negaprion acutidens* approaches a hooked lethrinid fish; (b) shark investigates hooked fish; (c) shark about to bite hooked fish; (d,e) shark bites hooked fish and shakes head; (f) shark snaps off fishing line; (g) shark swims away and is chased by 2 other sharks




Fig. 4. Sequence of a teleost fish unsuccessfully attempting to depredate a hooked fish. (a) An orange-spotted grouper *Epine-phelus coioides* investigates a hooked lethrinid fish; (b) *E. coioides* attempts to bite the hooked lethrinid; (c) *E. coioides* mouths the hooked lethrinid; (d) *E. coioides* turns and swims away after unsuccessfully attempting to depredate the hooked fish

Table 5. Ethogram of behaviours recorded by line-mounted video cameras, along with the total number of times they were observed and the number of times per species. *Na:: Negaprion acutidens, C.IIt:: Carcharhinus limbatus/tilstoni, C.amb: Carcharhinus amboinensis, C.p.: Carcharhinus plumbeus, C.s.: Carcharhinus sorrah, C.a.: Carcharhinus amblyrhynchos, H.f.: Hemitriakis falcata, <i>N.f.: Nebrius ferrugineus, R.I.: Rhynchobatus laevis, C.: Carcharhinus spp., Ch.: Carcharhinus spp., C.a.: Carcharhinus spp., Ch.: Carcharhinus spp., Ch.: Carcharhinus spp., C.a.: Carcharhinus spin.* 

|  |                             |      |              | No. of times recorded per species | mes reco | orded p      | er speci | ies — |      |      |              |             |
|--|-----------------------------|------|--------------|-----------------------------------|----------|--------------|----------|-------|------|------|--------------|-------------|
|  | Total no. times<br>recorded | N.a. | C.1/t.       | C.amb.                            | C.p.     | C.s.         | C.a.     | H.f.  | N.f. | R.I. | Ü            | Ch.         |
| <b>Biting</b><br>Bitina and snannina stationary sinker off line  | -                           |      |              |                                   | c        |              |          | 0     |      |      | -            |             |
| Bitting at stationary bait but not becoming hooked   |                             | 00   | 00           | 00                                | 00       | 00           | 00       | 0     | 00   | 00   |              | 00          |
| Biting stationary camera<br>Biting stationary sinker   | 4                           |      | 0 0          | 0 0                               | 0 0      | 0 0          | 0 1      | 0 0   | 0 0  | 0 0  | 0 0          | 0 0         |
| <b>Chasing</b><br>Chasing free-swimming fish   | S                           | 1    | ę            | 0                                 | 0        | Ļ            | 0        | 0     | 0    | 0    | 0            | 0           |
| Competition  |                             |      |              |                                   |          |              |          |       |      |      |              |             |
| Attempting to bite remains of hooked fish in another shark's mouth<br>Nudging remains of hooked fish in another shark's mouth  |                             | 00,  | 000          | 000                               | 000      | 000          | 000      | 000   | 000  | 000  |              | 000         |
| тиглину аway to avoid othet shark пулну to steat рагнану цергечанен цыг out<br>of its mouth<br>Following/chasing other shark   | 1<br>22                     | 7 1  | 0            | 0 0                               | - T      | 0 0          | 0 7      | 0     | 0 0  | 0 0  | 16           | 5 0         |
| Consuming/depredating fish   |                             |      |              |                                   |          |              |          |       |      |      |              |             |
| Depredating a hooked fish<br>Communication that had how more allowed   | 15<br>2                     | ŝ    | 4 0          | 00                                | 0 0      |              |          | 0 0   | 0 0  | 0 0  | co ≁         |             |
| Consuming the material post perturbation of the material of th | 1 🗂                         | 0 0  |              | 00                                | 0 0      | 0 0          | 00       | 0 0   | 00   | 00   | - 0          | - 0         |
| because itsin evades it<br>Attempting to depredate hooked fish but is unsuccessful because fish evades it  | 7                           | 9    | 1            | 0                                 | 0        | 0            | 0        | 0     | 0    | 0    | 0            | 0           |
| Following  |                             |      |              |                                   |          |              |          |       |      |      |              |             |
| Following baited hook as it is being reeled up to the boat   | ω ζ                         | 01   | 0            | 0 0                               | 0 0      | 0 0          | 0,       | 0 0   | 0 0  | 0,   | ŝ            | - 0         |
| Following hooked fish as it is being reeled up to the boat<br>Following hooked chark as it is being reeled up to the hoat  | 07                          | * C  | r ⊂          |                                   |          |              | 1 0      |       |      |      | n c          | $n \subset$ |
| Following sinker as it is being reeled up to the boat  | 1 🗂                         | 0    | 0            | 0                                 | 0        | 0            | 10       | 0     | 0    | 0    |              | 0           |
| Following snapped off fishing line as it is being reeled up to the boat  | 2                           | 0    | 0            | 0                                 | 0        | 0            | 0        | 0     | 0    | 0    | 2            | 0           |
| Following unbaited hook as it is being reeled up to the boat   | 7                           | c    | 1            | 0                                 | 1        | 0            | 0        | 0     | 0    | 0    | 2            | 0           |
| Taking stationary hait and hecoming hooked   | ر<br>م                      | Ľ    | <del>.</del> | 0                                 | 0        | <del>.</del> | 0        | -     | C    | 0    | ć            | ç           |
| Getting off the hook without breaking hoose  | CT 2                        | - 4  | - 0          | 0 0                               | 0 0      | - 0          | 0 0      | - 0   | 0 0  | 0 0  | ° ←          | 10          |
| Hooked and being reeled up to the boat   | 22                          | 6    | с            | 0                                 | 0        | 0            | 0        | 0     | 0    | 0    | S.           | 2           |
| Retrieved to the boat  | 1                           | 0    | 0            | 0                                 | 0        | 0            | 0        | 1     | 0    | 0    | 0            | 0           |
| Breaking off line and swimming away  | 26                          | 11   | 9            | 0                                 | 0        | 2            | 1        | 0     | 0    | 0    | 2            | 1           |
| Investigating (a singular approach and pass of the fishing gear rather than sustained following)<br>Investigating stationary bait – contact with part of the shark's body other than<br>the head   | ed following)<br>54         | 18   | 3            | 0                                 | 1        | 3            | 0        | 0     | 0    | 0    | 13           | 16          |
| Investigating stationary bait – no contact   | 94                          | 23   | 13           | 0                                 | 1        | 5            | 1        | 1     | 1    | 0    | 35           | 14          |
| Investigating bait as it is being reeled up to the boat – contact with part of the   | 2                           | 0    | 0            | 0                                 | 0        | 0            | 0        | 0     | 0    | 0    | 2            | 0           |
| snark's body other than the head<br>Investigating bait as it is going down to seabed – contact with part of the  | Ţ                           | 0    | 0            | 0                                 | 0        | 0            | 0        | 0     | 0    | 0    | 1            | 0           |
| shark's body other than the head   |                             |      |              |                                   |          |              |          |       |      |      |              |             |
| Investigating hait as it is going down to seahed – no contact  | ر<br>د                      | C    | <u> </u>     | 0                                 | 0        | C            | 0        | 0     | С    | C    | <del>.</del> |             |

Table 5 (continued)

| Behaviour  | Total no. times<br>recorded | N.a.   | C.1/t. | No. of times recorded per species<br><i>C.amb. C.p. C.s. C.a. H</i> | nes rec<br>C.p. | corded ]<br><i>C.s.</i> | per spec<br><i>C.a.</i> | cies —<br>H.f. | N.f. | R.I. | IJ  | Ch. | T.  |
|--|-----------------------------|--------|--------|---|-----------------|-------------------------|-------------------------|----------------|------|------|-----|-----|-----|
| Investigating stationary camera – contact with part of the shark's body other  | 20                          | 0      | 0      | 0   | 0               | 0                       | 0                       | 0              | 0    | 0    | 12  | ∞   | 0   |
| unau ure meau<br>Investigating stationary camera – no contact  | 16                          | 0      | 0      | 4   | 0               | 0                       | 1                       | 0              | 0    | 0    | Ł   | 4   | 0   |
| Investigating hooked fish as it is being reeled up to the boat – contact with part of the shark's body other than the head   | 1                           | -      | 0      | 0   | 0               | 0                       | 0                       | 0              | 0    | 0    | 0   | 0   | 0   |
| Investigating hooked fish as it is being reeled up to the boat – no contact  | 11                          | 9      | 0      | 0   | 1               | 1                       | 1                       | 0              | 1    | 0    | 0   | 1   | 0   |
| Investigating hooked shark as it is being reeled up to the boat – no contact   | 33<br>17                    | 0 -    | 0 -    | 0 0   |                 | 0 0                     | 0 (                     | 00             | 00   | 0 0  | 0 0 | 0 4 | 0 0 |
| Investigating stationary sinker – contact with part of the snark's body other<br>than the head   | 71                          | -      | -      | D   | -               | D                       | N                       | D              | D    | 0    | υ   | 4   | 0   |
| Investigating stationary sinker – no contact   | 73                          | 4      | 9      | 3   | 4               | 0                       | 15                      | 0              | 0    | 0    | 38  | з   | 0   |
| Investigating sinker as it is going down to seabed – contact with part of the shark's body other than the head   | 2                           | -      | 0      | 0   | 0               | 0                       | 0                       | 0              | 0    | 0    |     | 0   | 0   |
| Investigating sinker as it is going down to seabed – no contact  | 4                           | 0      | 0      | 0   | 0               | 0                       | 0                       | 0              | 0    | 0    | 1   | 0   | 0   |
| Investigating sinker as it is being reeled up to the boat – no contact   | 1                           | 0      | 0      | 0   | 0               | 0                       | 1                       | 0              | 0    | 0    | 0   | 0   | 0   |
| Investigating stationary unbaited hook – contact with part of the shark's body<br>other than the head  | 9                           | 5      | 0      | 0   | 0               | 1                       | 0                       | 0              | 0    | 0    | 0   | 0   | 0   |
| Investigating stationary unbaited hook – no contact  | 6                           | 5      | 0      | 0   | 0               | 0                       | 0                       | 0              | 0    | 1    | 2   | -   | 0   |
| Investigating unbaited hook as it is being reeled up to the boat – no contact  | 2                           | 0      | 1      | 0   | 0               | 0                       | 0                       | 0              | 0    | 0    | 0   | -   | 0   |
| Swimming up to investigate stationary fishing gear in midwater   | 9                           | 0 0    |        | 0   | 0               | 0 0                     | 0 0                     | 0 0            | 0 0  | 0 0  |     | 0   | 0 0 |
| Circling stationary bait   | 11                          | 0      | 0      | 0   | 2               | 0                       | 0                       | 0              | 0    | 0    | 6   | 0   | 0   |
| Nudging with head/mouthing<br>Nudging stationary bait with head  | 22                          | œ      | -      | 0   | 1               | ę                       | 0                       | 0              | 0    | 0    | 6   | 0   | 0   |
| Nudging bait with head as it is being reeled up to the boat  | 2                           | 1      | 0      | 0   | 0               | 0                       | 0                       | 0              | 0    | 0    | 1   | 0   | 0   |
| Nudging stationary camera with head  | 5                           | 0      | 0      | ← (   | 0               | 0                       | 0                       | 0              | 0    | 0    | 5   | 5   | 0   |
| Nudging camera with head as it is being reeled up to the boat<br>Nudring camera with head as it is going down to seahed  |                             |        | - 0    | 0 0   |                 |                         |                         |                |      |      |     | 0 - |     |
| Nudging stationary sinker with head  | 15                          | n<br>N |        | 0   | n<br>N          | 5                       | 4                       | 0              | 0    |      |     | 0   | 0   |
| Nudging sinker with head as it is being reeled up to the boat  | 1,                          | 0      | 0      | 0   | 0               | 0                       | -                       | 0              | 0    | 0    | 0   | 0   | 0   |
| Nudging stationary unbaited hook with head<br>Mouthing hooked fish but not depredating it as it is being reeled up to the boat   | 1 4                         | 0 0    | 0 1    | 0 0   | 0 0             | 0 0                     | 0 1                     | 0 0            | 1 0  | 0 0  | 0 0 | 0 0 | 0 0 |
| Passing  |                             |        |        |   |                 |                         |                         |                |      |      |     |     |     |
| Passing<br>Suitamine down office hoine released  | 1036<br>1                   | 117    | 80     | ⊬ 0   | 10              | ⊳ ⊂                     | 43                      | ← ←            | 0 0  |      | 486 | 281 |     |
|  | ٦                           | D      | D      | D   | Þ               | 0                       | 0                       | -              | D    | >    | 0   | D   | >   |
| Turns and starts chasing free-swimming fish  | 1                           | 0      | 1      | 0   | 0               | 0                       | 0                       | 0              | 0    | 0    | 0   | 0   | 0   |
| Turns away and stops following baited hook as it is being reeled up to the boat  | 5                           | 1      | 0      | 0   | 0               | 0                       | 0                       | 0              | 0    | 0    | З   | 1   | 0   |
| Turns away and stops following hooked fish as it is being reeled up to the boat  | 20                          | 3      | 2      | 0   | 2               | 0                       | 2                       | 0              | 0    | -    | Ł   | 3   | 0   |
| Turns away and stops following hooked shark as it is being reeled up to the boat   | ← .                         | 0 0    | 0 0    | 0 0   | 0 0             | 0 0                     |                         | 0 0            | 0 0  | 0 0  | 0 - | 0 0 | 0 0 |
| Turns away and stops following unbaited hook as it is being reeled up to the boat<br>Turns away and stops following unbaited hook as it is being reeled up to the boat | 4 4                         |        | 0 0    | 0 0   | o ←             | 00                      | 00                      | 00             | 00   | 00   | 7 - | 00  | 0 0 |
| Turns away from bait to chase free-swimming fish   | 1                           | 0      | 0      | 0   | 0               | 1                       | 0                       | 0              | 0    | 0    | 0   | 0   | 0   |
| Turning tightly to try and depredate hooked fish which is trying to evade it   | 5                           | S o    | 0      | 0   | 0               | 0                       | 0                       | 0              | 0    | 0    | 0,  | 0   | 0   |
| Turns away and stops tollowing snapped-off fishing line  | 1                           | 0      | 0      | 0   | -               | 0                       | 0                       | 0              | 0    | 0    | -   | 0   | 0   |

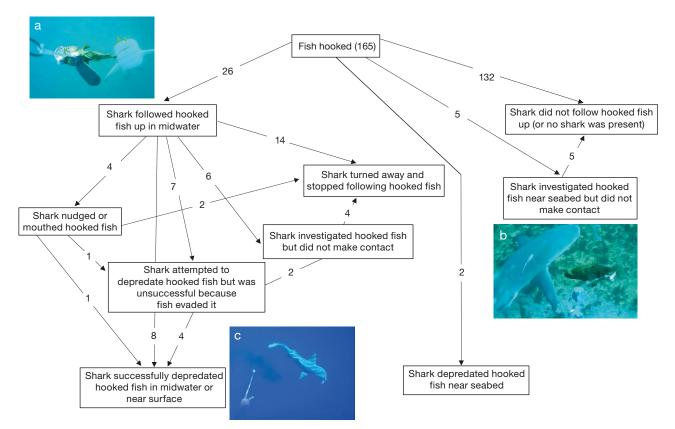


Fig. 5. Behavioural sequence diagram showing the range of behaviours displayed by sharks when a fish was hooked and being reeled up to the boat during recreational fishing. Images show examples of key behaviours, including (a) a sicklefin lemon shark *Negaprion acutidens* following a hooked halfmoon grouper *Epinephelus rivulatus*; (b) *Carcharhinus* sp. investigating a hooked *E. rivulatus*; and (c) *N. acutidens* with a partially depredated cobia *Rachycentron canadum* in its mouth. Numbers on the diagram indicate the total number of times each behaviour was recorded, across all shark species (see Table 5 for complete ethogram)

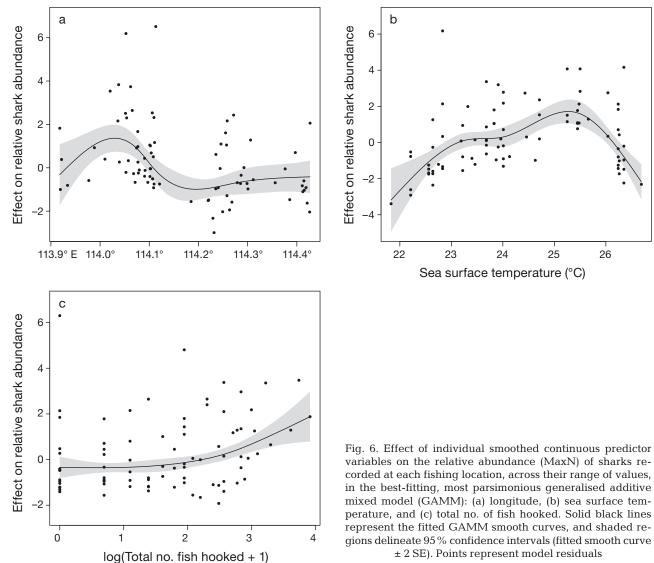
when a *C. limbatus/tilstoni* consumed an *E. rivulatus.* Multiple shark species were seen at 21 of the 92 (23%) fishing locations, with 5 different species, i.e. *N. acutidens, C. limbatus/tilstoni, C. amblyrhynchos,* sandbar shark *C. plumbeus* and pigeye shark *C. amboinensis,* being recorded together at 2 separate locations. Inter- and intra-specific competition also occurred, particularly before and after depredation events. Of the total number of shark observations, 2% were sharks with retained fishing gear (Table 3), although some of these observations may have been the same individual shark being seen multiple times.

## **3.4.** Influence of fishing methods and environmental variables on relative abundance of sharks

The best-fitting, most parsimonious GAMM contained the predictor variables longitude, SST and log (total number of fishes hooked + 1), and explained 55% of the deviance in shark abundance. Longitude had the highest relative importance value of all predictor variables (Table 6) and had an increasingly positive effect on the relative abundance of sharks up to a peak at 114.04° (Fig. 6a). At higher longitudes, there was a decreasing effect on relative abundance, followed by a plateau. SST showed a markedly in-

Table 6. Relative importance values for the predictor variables tested in the full-subsets generalised additive mixed model (GAMM), ordered from highest importance to lowest. Predictor variables that featured in the best-fitting, most parsimonious GAMM are marked in **bold** 

| Predictor variable             | Relative importance value |
|--------------------------------|---------------------------|
| Longitude                      | 0.1260                    |
| Sea surface temperature        | 0.0668                    |
| Log(total no. fish hooked + 1) | 0.0413                    |
| Log(no. lines in water + 1)    | 0.0074                    |
| Log(depth + 1)                 | 0.0035                    |
| Log(time at fishing location + | 1) 0.0025                 |
| Lunar phase                    | 0.0003                    |
| Latitude                       | 0.0003                    |
| Month/year                     | < 0.0001                  |



creasing positive effect on relative abundance, which peaked at 25°C (Fig. 6b). Above this temperature, however, the effect on relative abundance decreased markedly. Lastly, the total number of fishes hooked had an initially neutral effect on relative abundance, followed by an increasingly positive effect, up to a peak at 3.91 (Fig. 6c). The remaining predictor variables had minimal influence on relative abundance (Table 6).

## 4. DISCUSSION

### 4.1. Shark and teleost species identification

Sicklefin lemon Negaprion acutidens and blacktip/ Australian blacktip Carcharhinus limbatus/tilstoni 26

variables on the relative abundance (MaxN) of sharks recorded at each fishing location, across their range of values, in the best-fitting, most parsimonious generalised additive mixed model (GAMM): (a) longitude, (b) sea surface temperature, and (c) total no. of fish hooked. Solid black lines represent the fitted GAMM smooth curves, and shaded regions delineate 95 % confidence intervals (fitted smooth curve ± 2 SE). Points represent model residuals

sharks were the most commonly observed species in the current study, reflecting the results of previous dive, longline and baited camera surveys in the Ningaloo region (Stevens et al. 2009, Schifiliti 2014). The species composition of the teleost fishes we observed was similar to the range of fish species recorded in past large-scale surveys of recreational fishing in this region (Sumner et al. 2002, Ryan et al. 2017).

### 4.2. Shark depredation

The shark depredation rate we recorded was similar to the rate of approximately 12% reported by Mitchell et al. (2018a). We argue, however, that the rate of depredation we report is more reliable than that recorded by Mitchell et al. (2018a) and earlier

surveys by Sumner et al. (2002), because the depredation events were confirmed by video footage rather than being retrospectively reported by fishers through surveys, which can be subject to bias and unreliability. This is especially the case if fishers deliberately exaggerate depredation rates to justify calls for mitigation measures to be introduced. The shark depredation rate in our study was notably higher than that recorded on charter fishing vessels in a South African recreational fishery (1.9%) (Labinjoh 2014). Globally, depredation rates in commercial and recreational fisheries have been found to vary between 0.9 and 26% (Mitchell et al. 2018b).

Teleost species, including Atlantic goliath grouper Epinephelus itajara (Collins 2014, Shideler et al. 2015), greater amberjack Seriola dumerili, great barracuda Sphyraena barracuda and Warsaw grouper Hyporthodus nigritus (Streich et al. 2018), have been recorded depredating hooked fish in US fisheries. In our study, we were able to confirm that all depredation events were caused by sharks, although large predatory teleosts attempted to depredate hooked fish. Reef-associated carcharhinid sharks were the main group responsible for depredation, because they are the most abundant species in the areas of the Ningaloo region where recreational fisheries operate (Stevens et al. 2009, Speed et al. 2011). N. acutidens, although only rarely caught during longline surveys in this region (Stevens et al. 2009), was the most frequently observed species in the current study. Schifiliti (2014) reported that N. acutidens interacted regularly with baited camera systems deployed in this region. Also, this species has been observed to be aggressive and opportunistic (Clua et al. 2010), which may explain why it was responsible for the highest number of depredation events in the current study. However, N. acutidens has not been reported to depredate hooked fish in past literature (Mitchell et al. 2018b). Concurrent with our data, C. limbatus have also been recorded depredating hooked fish in a recreational fishery in South Africa (Labinjoh 2014) and in a commercial longline fishery in the Indian Ocean (Romanov et al. 2007). Of the other species we observed to be responsible for depredation, spottail sharks have been identified as a depredating species by Romanov et al. (2007), whereas grey reef sharks have never been observed depredating hooked fish (Mitchell et al. 2018b). The only other study on shark depredation in recreational fisheries reported oceanic whitetip sharks Carcharhinus longimanus depredating hooked pelagic fish in The Bahamas (Madigan et al. 2015). In total, 27 shark species from 7 families have been reported to depredate hooked fish in both commercial longline and recreational fisheries (Mitchell et al. 2018b), suggesting that this behaviour is not restricted to a few species, but is a broadly opportunistic behaviour displayed by many species.

#### 4.3. Behavioural interactions with fishing gear

Sharks displayed many different forms of interaction with fishing gear. Interactions with the bait were the most common form recorded, which likely involved the shark assessing the bait using visual and olfactory cues. We also observed nudging or mouthing of the bait, a behaviour also reported by O'Shea et al. (2015). Sharks also investigated the cameras, perhaps because they were able to detect emitted electrical signals, as elasmobranch species can detect electric field gradients down to  $\leq 5 \text{ nV cm}^{-1}$ (Kalmijn 1982, Kajiura & Holland 2002). Five shark species were also observed following the fishing gear upwards as it was reeled to the vessel, but not striking it, perhaps because the sharks were attracted to the visual and hydrodynamic cues created by the movement of the object, which may have mimicked a potential prey item.

We observed that sharks rarely struck the bait and became hooked. In contrast, Robbins et al. (2011, 2013) reported that grey nurse sharks Carcharias *taurus* took the bait on the first approach on 33% of occasions, and Galapagos sharks Carcharhinus galapagensis had a mean bait strike time of <30 s. The low level of sharks striking bait in the current study may have been linked to the type and size of bait, which consisted of small pieces of squid Loligo spp., octopus Octopus spp., Australian sardine Sardinops sagax and mixed demersal fish, because bait size and type have been shown to influence shark catch rates (Foster et al. 2012). Sharks may have also been wary of the fishing gear due to previous negative interactions where they were hooked and injured. Mourier et al. (2017) found that sharks that had been captured on hook and line previously were less likely to be caught again, and Backus et al. (1956) reported that C. longimanus regularly consumed floating scraps of bait, but were much more wary of bait on a hook.

We also recorded competitive behaviour between individuals, particularly before and after depredation events; therefore, competition may have an influence on which shark species depredate hooked fish if larger, more aggressive species outcompete others. This form of competitive exclusion was reported in The Bahamas, where 4 shark species competed to access a hooked shark (O'Shea et al. 2015). Robbins et al. (2011) also recorded competition between multiple *C. galapagensis*, where sharks displayed a lower level of cautiousness and were faster to strike baits when there was a higher number of conspecifics present.

We may have underestimated the frequency of retained fishing gear because: (1) this could only be identified when sharks were close to the camera and (2) sharks may have had hooks lodged inside their mouth, or deeper in their digestive tract. This is likely to explain why the prevalence of sharks with retained fishing gear in the current study was lower than expected, considering that Mitchell et al. (2018a) reported that 40% of fishing trips experienced shark depredation. This is supported by Otway & Burke (2004), who found that 6 out of 8 necropsied C. taurus had internal hook injuries, with no visible external signs. Our observed prevalence of sharks with retained fishing gear was lower than the 9% reported by Whitney et al. (2012) for whitetip reef sharks Triaenodon obesus, and 17% for C. taurus (Bansemer & Bennett 2010). Retained fishing gear can cause sublethal impacts to sharks, including tissue necrosis, abscesses, perforations of the gastric wall and internal infections (Borucinska et al. 2002, Bansemer & Bennett 2010). This can lead to reduced feeding, lack of fitness, disease and possibly death (Borucinska et al. 2002, Bansemer & Bennett 2010, Adams et al. 2015).

# 4.4. Influence of fishing methods and environmental variables on relative abundance of sharks

Most likely because there was a greater area of reef habitat at lower longitudes (CALM & MPRA 2005), which supported higher abundances of prey species, the relative abundance of reef-associated carcharhinid sharks was higher in these areas. This is supported by past research which has reported higher reef shark abundance and diversity at locations close to reef habitat, which have greater coral cover and higher complexity (Chin et al. 2012, Espinoza et al. 2014). N. acutidens and C. amblyrhynchos, in particular, have a high level of site fidelity to reef habitats, with year-round residence (Filmalter et al. 2013, Vianna et al. 2013) and in the Ningaloo region, C. amblyrhynchos was most abundant in areas with intermediate levels of relief (Babcock et al. 2017) and in reef habitats (Stevens et al. 2009). SST also affected relative abundance of sharks. For reef-associated sharks, the link between temperature and shark

abundance and distribution has been clearly demonstrated (Brooks et al. 2013, Vianna et al. 2013), including in the Ningaloo region (Speed et al. 2012). SST has also been shown to have marked effects on the catch rate of sharks in recreational fisheries (Mitchell et al. 2014). The positive relationship between the number of fish hooked and shark abundance likely reflected that areas with a higher catch rate of teleosts supported greater numbers of prey species for the sharks identified. It is also possible that sharks were attracted to these areas which had higher catch rates of target species due to the sensory cues created by fishing activity, including auditory and chemical cues. Mitchell et al. (2018a) found that the higher the level of fishing pressure in a certain area, as well as a greater number of vessels fishing in close proximity, led to higher levels of depredation, possibly because this increased the likelihood of attracting sharks.

### 5. CONCLUSION AND FUTURE DIRECTIONS

To mitigate negative impacts that occur when sharks interact with fishing gear, particularly depredation and bycatch, it is necessary to identify the shark species involved, as well as to understand species-specific behaviours and the sensory mechanisms affecting these (Jordan et al. 2013, Mitchell et al. 2018b). We showed that, despite certain limitations, the deployment of underwater video cameras on fishing lines has great potential for generating targeted knowledge to fill these research gaps. Cameras could also be deployed in commercial longline fisheries to collect similar data on depredation by sharks and other taxa, as previously used to observe depredation by sperm whales Physeter microcephalus (Straley et al. 2007) and southern elephant seals Mirounga leonina (van den Hoff et al. 2017). This could be complemented by molecular approaches to identify depredating shark species, such as the collection of predator DNA from bite marks on damaged catch (Fotedar et al. 2019).

We observed that sharks were often wary of baited hooks, and would investigate them but not take the bait. The addition of a deterrent device to fishing gear could therefore build on this wariness to reduce bait strikes and bycatch. Because sharks integrate information from multiple sensory modalities when investigating fishing gear and hooked fish, a deterrent which targets multiple sensory modalities has a greater chance of successfully deterring sharks. For example, a combined light and sound deterrent recently tested on white Carcharodon carcharias, Port Jackson Heterodontus portusjacksoni and epaulette Hemiscyllium ocellatum sharks reduced the amount of time that C. carcharias spent close to the bait, and the number of bait strikes by both H. portusjacksoni and H. ocellatum (Ryan et al. 2018). Preliminary testing of a small, microprocessor-based electrical deterrent also showed promise as a potentially practical and cost-effective deterrent that could be deployed on fishing gear (Howard et al. 2018). The development of physical deterrents which shield hooked fish from sharks attempting to depredate them, similar to those tested by Moreno et al. (2008), is thus another approach worth investigating further. Overall, the development and testing of deterrents for a range of fishing scenarios is a vital step towards the goal of mitigating shark depredation and bycatch, which currently have potentially large biological and economic impacts worldwide (Gilman et al. 2007, Dulvy et al. 2014, Mitchell et al. 2018b).

Acknowledgements. This work was carried out under animal ethics approval from The University of Western Australia (approval number F 18979). We thank Terry Maxwell and Robert Perrett, the skippers of 'Osso Blue' and 'Blue Horizon', respectively, for their assistance with collection of video footage, and for providing detailed information on shark interactions with fishing vessels. Thanks also to the deckhands of these vessels and to all of the recreational fishers who assisted with collection of video footage. We also thank Rory McAuley from the Western Australia Department of Primary Industries and Regional Development, for shark identification. Todd Bond and Michael Taylor from The University of Western Australia and Glenn Moore from the Western Australia Museum assisted with teleost fish identification. Two anonymous reviewers helped improve the manuscript. The research was financially supported by the Jock Clough Marine Foundation and the Western Australia Government's Recreational Fishing Initiatives Fund (project number 2016/08), which was administered by the Department of Primary Industries and Regional Development and Recfishwest. J.D.M. was funded by the Australian Federal Government and The University of Western Australia, through an Australian Postgraduate Award and an International Research Training Program (RTP) Stipend Scholarship, respectively.

#### LITERATURE CITED

- Adams DH, Borucinska JD, Maillett K, Whitburn K, Sander TE (2015) Mortality due to a retained circle hook in a longfin mako shark *Isurus paucus* (Guitart Manday). J Fish Dis 38:621–628
- Akaike H (1974) A new look at statistical model identification. IEEE Trans Automat Contr 19:716–723
- Alós J, Palmer M, Arlinghaus R (2012) Consistent selection towards low activity phenotypes when catchability depends on encounters among human predators and fish. PLOS ONE 7:e48030

- Babcock R, Donovan A, Collin SP, Ochieng-Erftemeijer C (2017) Pilbara Marine Conservation Partnership. Final report. Vol 3, Part IV: Fish and sharks, CSIRO Oceans & Atmosphere, Brisbane
- Backus RH, Springer S, Arnold EL Jr (1956) A contribution to the natural history of the white-tip shark, *Pterolamiops longimanus* (Poey). Deep-Sea Res 3:178–188
- Bansemer CS, Bennett MB (2010) Retained fishing gear and associated injuries in the east Australian grey nurse sharks (*Carcharias taurus*): implications for population recovery. Mar Freshw Res 61:97–103
- Borucinska J, Kohler N, Natanson L, Skomal G (2002) Pathology associated with retained fishing hooks in blue sharks, *Prionace glauca* (L.), with implications for their conservation. J Fish Dis 25:515–521
  - Brill R, Bushnell P, Smith L, Speaks C, Sundaram R, Stroud E, Wang J (2009) The repulsive and feedingdeterrent effects of electropositive metals on juvenile sandbar sharks (*Carcharhinus plumbeus*). Fish Bull 107:298–307
- Brooks EJ, Sims DW, Danylchuk AJ, Sloman KA (2013) Seasonal abundance, philopatry and demographic structure of Caribbean reef shark (*Carcharhinus perezi*) assemblages in the north-east Exuma Sound, The Bahamas. Mar Biol 160:2535–2546
  - CALM, MPRA (Department of Conservation and Land Management and Marine Parks and Reserves Authority) (2005) Management plan for the Ningaloo Marine Park and Muiron Islands Marine Management Area: 2005-2015. Government of Western Australia, Department of Conservation and Land Management and Marine Parks and Reserves Authority, Perth
- Cappo M, Speare P, De'ath G (2004) Comparison of baited remote underwater video stations (BRUVS) and prawn (shrimp) trawls for assessments of fish biodiversity in inter-reefal areas of the Great Barrier Reef Marine Park. J Exp Mar Biol Ecol 302:123–152
- Carey F, Scharold J, Kalmijn AJ (1990) Movements of blue sharks (*Prionace glauca*) in depth and course. Mar Biol 106:329–342
- Celona A, De Maddelena A, Romeo T (2005) Bluntnose sixgill shark, *Hexanchus griseus* (Bonnaterre, 1788), in the Eastern North Sicilian waters. Boll Mus Civ Stor Nat Venezia 56:137–151
- Chin A, Tobin A, Simpfendorfer C, Heupel M (2012) Reef sharks and inshore habitats: patterns of occurrence and implications for vulnerability. Mar Ecol Prog Ser 460: 115–125
- Clua E, Buray N, Legendre P, Mourier J, Planes S (2010) Behavioural response of sicklefin lemon sharks Negaprion acutidens to underwater feeding for ecotourism purposes. Mar Ecol Prog Ser 414:257–266
  - Collins A (2014) An investigation into the habitat, behavior and opportunistic feeding strategies of the protected goliath grouper (*Epinephelus itajara*). PhD dissertation, University of South Florida, Tampa, FL
- Craven P, Wahba G (1978) Smoothing noisy data with spline functions. Numer Math 31:377–403
- Dieperink C (1995) Depredation of commercial and recreational fisheries in a Danish fjord by cormorants, *Phalacrocorax carbo sinensis*, Shaw. Fish Manag Ecol 2: 197–207
- Dulvy NK, Fowler SL, Musick JA, Cavanagh RD and others (2014) Extinction risk and conservation of the world's sharks and rays. eLife 3:e00590

- Espinoza M, Cappo M, Heupel MR, Tobin AJ, Simpfendorfer CA (2014) Quantifying shark distribution patterns and species-habitat associations: implications of marine park zoning. PLOS ONE 9:e106885
- Filmalter J, Dagorn L, Cowley P (2013) Spatial behaviour and site fidelity of the sicklefin lemon shark *Negaprion acutidens* in a remote Indian Ocean atoll. Mar Biol 160: 2425–2436
- Fisher R, Wilson SK, Sin TM, Lee AC, Langlois TJ (2018) A simple function for full subsets multiple regression in ecology with R. Ecol Evol 8:6104–6113
- Foster DG, Epperly SP, Shah AK, Watson JW (2012) Evaluation of hook and bait type on the catch rates in the Western North Atlantic Ocean pelagic longline fishery. Bull Mar Sci 88:529–545
- Fotedar S, Lukehurst S, Jackson G, Snow M (2019) Molecular tools for identification of shark species involved in depredation incidents in Western Australian fisheries. PLOS ONE 14:e0210500
  - Gilman E, Clarke S, Brothers N, Alfaro-Shugueto J and others (2007) Shark depredation and unwanted bycatch in pelagic longline fisheries: industry practices and attitudes, and shark avoidance strategies. Western Pacific Regional Fishery Management Council, Honolulu, HI
- Gilman E, Clarke S, Brothers N, Alfaro-Shigueto J and others (2008) Shark interactions in pelagic longline fisheries. Mar Policy 32:1–18
- Gilman E, Chaloupka M, Read A, Dalzell P, Holetschek J, Curtice C (2012) Hawaii longline tuna fishery temporal trends in standardized catch rates and length distributions and effects on pelagic and seamount ecosystems. Aquat Conserv 22:446–488
- Hamer DJ, Childerhouse SJ, Gales NJ (2012) Odontocete bycatch and depredation in longline fisheries: a review of available literature and of potential solutions. Mar Mamm Sci 28:E345–E374
  - Hammerschlag N, Skubel R, Calich H, Nelson E and others (2017) Nocturnal and crepuscular behavior in elasmobranchs: a review of movement, habitat use, foraging, and reproduction in the dark. Bull Mar Sci 93:355–374
- Hart NS, Collin SP (2015) Sharks senses and shark repellents. Integr Zool 10:38–64
- \*Hastie T, Tibshirani R (1986) Generalized additive models. Stat Sci 1:297–310
  - Howard S, Brill R, Hepburn C, Rock J (2018) Microprocessor-based prototype bycatch reduction device reduces bait consumption by spiny dogfish and sandbar shark. ICES J Mar Sci 75:2235–2244
  - IOTC (Indian Ocean Tuna Commission) (2007) Workshop on the depredation in the tuna longline fisheries in the Indian Ocean. Indian Ocean Tuna Commission, Victoria
- Jordan LK, Mandelman JW, McComb DM, Fordham SV, Carlson JK, Werner TB (2013) Linking sensory biology and fisheries bycatch reduction in elasmobranch fishes: a review with new directions for research. Conserv Physiol 1:cot002
- Kajiura SM, Holland KN (2002) Electroreception in juvenile scalloped hammerhead and sandbar sharks. J Exp Biol 205:3609–3621
- Kalmijn AJ (1982) Electric and magnetic field detection in elasmobranch fishes. Science 218:916–918
  - Labinjoh L (2014) Rates of shark depredation of line-caught fish on the Protea Banks, KwaZulu-Natal. MSc thesis, University of Cape Town
- Lin X, Zhang D (1999) Inference in generalized additive

mixed models by using smoothing splines. J R Stat Soc B 61:381–400

- Madigan DJ, Brooks EJ, Bond ME, Gelsleichter J and others (2015) Diet shift and site-fidelity of oceanic whitetip sharks *Carcharhinus longimanus* along the Great Bahama Bank. Mar Ecol Prog Ser 529:185–197
- Meyer MA, Kotze PGH, Brill GW (1992) Consumption of catch and interference with linefishing by South African (Cape) fur seals Arctocephalus pusillus pusillus. S Afr J Mar Sci 12:835–842
- Mitchell JD, Collins KJ, Miller PI, Suberg LA (2014) Quantifying the impact of environmental variables upon catch per unit effort of the blue shark *Prionace glauca* in the western English Channel. J Fish Biol 85:657–670
- Mitchell JD, McLean DL, Collin SP, Taylor S, Jackson G, Fisher R, Langlois TJ (2018a) Quantifying shark depredation in a recreational fishery in the Ningaloo Marine Park and Exmouth Gulf, Western Australia. Mar Ecol Prog Ser 587:141–157
- Mitchell JD, McLean DL, Collin SP, Langlois TJ (2018b) Shark depredation in commercial and recreational fisheries. Rev Fish Biol Fish 28:715–748
  - Moreno CA, Castro R, Mujica LJ, Reyes P (2008) Significant conservation benefits obtained from the use of a new fishing gear in the Chilean Patagonian toothfish fishery. CCAMLR Sci 15:79–91
- Mourier J, Brown C, Planes S (2017) Learning and robustness to catch-and-release fishing in a shark social network. Biol Lett 13:20160824
  - NOAA (National Oceanic and Atmospheric Administration) (2016) High resolution optimum interpolation sea surface temperature data. www.esrl.noaa.gov/psd/ (accessed 12 Sept 2016)
- Noack T, Frandsen R, Wieland K, Krag LA, Berg F, Madsen N (2017) Fishing profiles of Danish seiners and bottom trawlers in relation to current EU management regulations. Fish Manag Ecol 24:436–445
- O'Shea OR, Mandelman J, Talwar B, Brooks EJ (2015) Novel observations of an opportunistic predation event by four apex predatory sharks. Mar Freshw Behav Physiol 48: 374–380
  - Otway NM, Burke AL (2004) Mark-recapture population estimate and movements of grey nurse sharks. Rep Ser 63. Final Report to Environment Australia. Project No. 30786/87. New South Wales Fisheries, Sydney
- Priede IG, Bagley PM, Smith A, Creasey S, Merrett N (1994) Scavenging deep demersal fishes of the Porcupine Seabight, north-east Atlantic: observations by baited camera, trap and trawl. J Mar Biol Assoc UK 74:481–498
- R Development Core Team (2015) R studio: integrated development environment for R (version 3.2.2). www. rstudio.com
- Remeslo AV, Yakushev MR, Laptikhovsky V (2015) Alien vs. predator: interactions between the colossal squid (*Meso-nychoteuthis hamiltoni*) and the Antarctic toothfish (*Dissostichus mawsoni*). J Nat Hist 49:2483–2491
- Reynolds RW, Smith TM, Liu C, Chelton DB, Casey KS, Schlax MG (2007) Daily high-resolution-blended analyses for sea surface temperature. J Clim 20:5473–5496
- Rizzari JR, Frisch AJ, Connolly SR (2014) How robust are estimates of coral reef shark depletion? Biol Conserv 176: 39–47
- Robbins WD, Peddemors VM, Kennelly SJ (2011) Assessment of permanent magnets and electropositive metals to reduce the line-based capture of Galapagos sharks,

Carcharhinus galapagensis. Fish Res 109:100–106

- Robbins WD, Peddemors VM, Broadhurst MK, Gray CA (2013) Hooked on fishing? Recreational angling interactions with the Critically Endangered grey nurse shark *Carcharias taurus* in eastern Australia. Endang Species Res 21:161–170
  - Romanov EV, Gaetner D, Bach P, Romanova N (2007) Depredation on pelagic longlines in the Indian Ocean: an analysis of the Soviet historical database (1961–1989) on tuna research. In: IOTC (ed) Workshop on the depredation in the tuna longline fisheries in the Indian Ocean. Indian Ocean Tuna Commission, Victoria, p 9–10
  - Ryan KL, Hall N, Lai EKM, Smallwood CB, Taylor S, Wise B (2017) Statewide survey of boat-based recreational fishing in Western Australia 2015/16. Department of Primary Industries and Regional Development, Perth
- Ryan LA, Chapuis L, Hemmi JM, Collin SP and others (2018) Effects of auditory and visual stimuli on shark feeding behaviour: the disco effect. Mar Biol 165:11
- Schifiliti M (2014) Are depredation rates by reef sharks influenced by fisher behaviour? MSc dissertation, The University of Western Australia, Perth
- Shideler GS, Carter DW, Liese C, Serafy JE (2015) Lifting the goliath grouper harvest ban: angler perspectives and willingness to pay. Fish Res 161:156–165
- Speed CW, Meekan MG, Field IC, McMahon CR and others (2011) Spatial and temporal movement patterns of a multi-species coastal reef shark aggregation. Mar Ecol Prog Ser 429:261–275
- Speed CW, Meekan MG, Field IC, McMahon CR, Bradshaw CJA (2012) Heat-seeking sharks: support for behavioural thermoregulation in reef sharks. Mar Ecol Prog Ser 463: 231–244
  - Stevens JD, Last PR, White WT, McAuley RB, Meekan MG (2009) Diversity, abundance and habitat utilisation of sharks and rays. CSIRO, Hobart
- Stevens JD, Bradford RW, West GJ (2010) Satellite tagging of blue sharks (*Prionace glauca*) and other pelagic sharks off eastern Australia: depth behaviour, temperature experience and movements. Mar Biol 157:575–591
  - Straley J, Thode A, Folkert K, O'Connell V, Behnken L, Mesnick S, Liddle J (2007) Fine scale behavioral and underwater video observations of sperm whales near longline fishing vessels in the Gulf of Alaska and recommended deterrents to avoid depredation. In: IOTC (ed) Workshop on the depredation in the tuna longline fisheries in the

Editorial responsibility: Elliott Hazen, Pacific Grove, California, USA Indian Ocean. Indian Ocean Tuna Commission, Victoria, p 14

- Streich MK, Ajemian MJ, Wetz JJ, Stunz GW (2018) Habitatspecific performance of vertical line gear in the western Gulf of Mexico: a comparison between artificial and natural habitats using a paired video approach. Fish Res 204:16–25
  - Sumner NR, Williamson PC, Malseed BE (2002) A 12-month survey of recreational fishing in the Gascoyne bioregion of Western Australia during 1998-99. Government of Western Australia, Department of Fisheries, Perth
- van den Hoff J, Kilpatrick R, Welsford D (2017) Southern elephant seals (*Mirounga leonina* Linn.) depredate toothfish longlines in the midnight zone. PLOS ONE 12: e0172396
- Vianna GM, Meekan MG, Meeuwig JJ, Speed CW (2013) Environmental influences on patterns of vertical movement and site fidelity of grey reef sharks (*Carcharhinus amblyrhynchos*) at aggregation sites. PLOS ONE 8: e60331
- Walsh SJ, Godø OR, Michalsen K (2004) Fish behaviour relevant to fish catchability. ICES J Mar Sci 61:1238–1239
  - West GJ, Stevens JD (2001) Archival tagging of school shark, *Galeorhinus galeus*, in Australia: initial results. In: Tricas TC, Gruber SH (eds) The behavior and sensory biology of elasmobranch fishes: an anthology in memory of Donald Richard Nelson. Springer, Dordrecht, p 283–298
- Whitney NM, Pyle RL, Holland KN, Barcz JT (2012) Movements, reproductive seasonality, and fisheries interactions in the whitetip reef shark (*Triaenodon obesus*) from community-contributed photographs. Environ Biol Fishes 93:121–136
- Willis TJ, Millar RB, Babcock RC (2000) Detection of spatial variability in relative density of fishes: comparison of visual census, angling, and baited underwater video. Mar Ecol Prog Ser 198:249–260
- Wood S (2008) Fast stable direct fitting and smoothness selection for generalized additive models. J R Stat Soc B 70:495–518
- Young H, Raoult V, Platell M, Williamson J, Gaston T (2019) Within-genus differences in catchability of elasmobranchs during trawling. Fish Res 211:141–147
  - Zuur A, Ieno EN, Walker N, Saveliev AA, Smith GM (2009) Mixed effects models and extensions in ecology with R. Springer, New York, NY

Submitted: September 12, 2018; Accepted: April 1, 2019 Proofs received from author(s): May 2, 2019